

# Western Australian Certificate of Education ATAR course examination, 2016

# **PHYSICAL EDUCATION STUDIES**

# Practical (performance) examination Basketball

# Time allowed

Warm up:30 minutesSkills and Drills:60 minutes

# **Materials required**

*To be provided at the venue* Non-personal equipment required for Basketball

# To be provided by the candidate

Non-marking athletic shoes

### Structure of the examination

The Physical Education Studies ATAR course examination consists of a written component and a practical (performance) component.

## Criteria for marking the practical (performance) examination

Criteria	Marks available	Percentage of practical examination
Skills performance	30	50
Conditioned performance	20	50
	Total	100

#### Instructions to candidates

- 1. You are required to wear clothing and personal playing and safety equipment that is approved for competition by the sport's governing body.
- 2. Clothing must not identify you, your school, club or achievements, and it is requested that you wear black, navy or white shirts for the examination.
- 3. You are required to report to a supervisor to register for the practical examination 40 minutes before your scheduled examination time.
- 4. Once your attendance has been recorded you will be given a coloured, numbered bib to wear for the examination and directed to a supervised warm up area.
- 5. Just prior to the scheduled examination time you will be escorted from the warm up area to the examination area.
- 6. You must follow the requirements for this examination published in the *Physical Education Studies ATAR course Practical (performance) examination requirements 2016* document.

2

#### **SECTION ONE – Skills Performance**

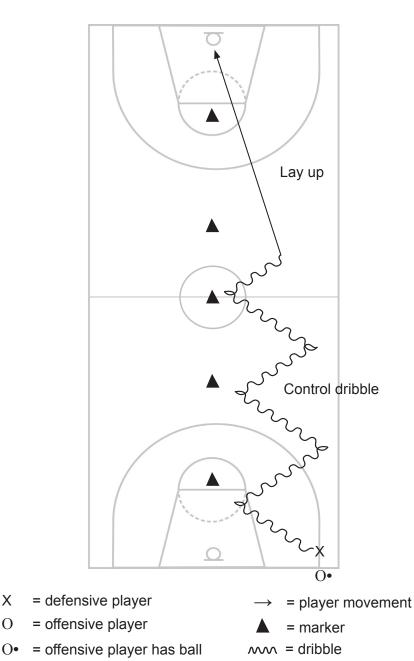
#### 1. Skills set

Skill 1	Skill 2	Skill 3	Skill 4	Skill 5
Control dribble	Lay-up	Closeouts-wing	Shooting-free throw	Shooting-catch and shoot jump shot

3

#### PHYSICAL EDUCATION STUDIES PRACTICAL (PERFORMANCE)

Drill #1: Control dribble, Lay-up



#### Drill description

Key

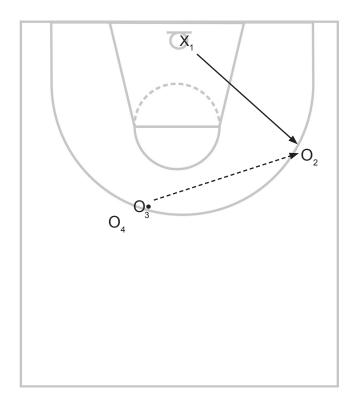
- 1. Player O starts with the ball at the right hand side of the court on the baseline.
- 2. Feeder X starts in a defensive position on Player O.

----- = ball movement pass

- 3. Using a control dribble, Player O dribbles the ball in a zig-zag pattern down the right hand side of the court with regular changes of direction. The Player must start dribbling the ball in a stationary position to start the drill.
- 4. Feeder X defends the players dribbling movements until they cross the half way line and then stops defending the player.
- 5. Player O executes a lay up.
- 6. Player O performs the control dribble and lay up two times on each side of the court.

#### See next page

#### Drill #2: Closeouts-wing



- **Key** X = defensive player
  - O = offensive player
  - O• = offensive player has ball
  - ----- = ball movement pass
  - $\rightarrow$  = player movement
  - ▲ = marker

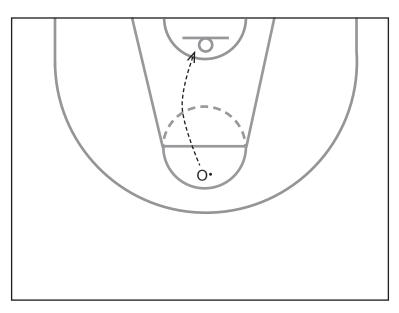
mm = dribble

#### **Drill description**

- 1. Player  $O_3$  starts with the ball at the top of the key outside the 3 point line.
- 2.  $O_2$  starts on the wing.
- 3.  $X_1$  starts under the basket, facing the ball ( $O_3$ ) and is the candidate executing a closeout.
- 4. When  $O_3$  passes the ball to  $O_2$ ,  $X_1$  must execute a closeout on  $O_2$ , who will catch the ball and square up to the basket.
- 5. Player performs three closeouts on each side of the basket.

#### PHYSICAL EDUCATION STUDIES PRACTICAL (PERFORMANCE)

Drill #3: Shooting-free throw



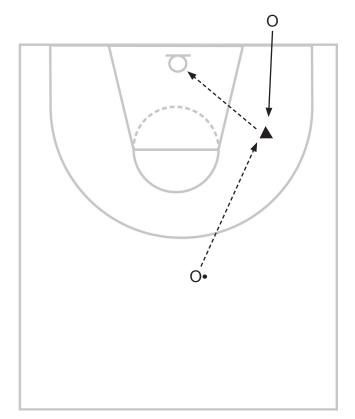
- Key
- X = defensive player
- O = offensive player
- $O\bullet$  = offensive player has ball
- ----- = ball movement pass
- → = player movement
- ▲ = marker

mm = dribble

#### **Drill description**

- 1. Player lines up at the free throw line.
- 2. Player performs a series of free throws to the basket.





#### Key

- X = defensive player
- O = offensive player
- O• = offensive player has ball
- ----- = ball movement pass
- $\rightarrow$  = player movement
- ▲ = marker

mm = dribble

#### **Drill description**

- 1. The feeder starts with the ball at the top of the key outside the 3 point line.
- 2. Player O starts on the base line and close to the 3 point line.
- 3. Player O runs to the marker positioned between the key way and the 3 point line and receives a pass from the feeder.
- 4. Player O catches the ball and executes a jump shot.
- 5. Players perform three jump shots from each side.

SCENARIO PLANNING

BOUNDARIES

**BE SOLVED** 

DEFINE PLAYING AREA OR

SPECIFY NUMBER OF PLAYERS

SPECIFY TACTICAL PROBLEM(S) TO

#### SECTION TWO – Conditioned Performance

_	_	Create scoring opportunities starting with an out of bounds pass-in from the half way line.
		bounds pass-in nom the nan way line.

	Defence aims to restrict offence and attempt to gain possession in order to move the ball over the half line to end the play.
SPECIFY ROLES OR GOALS OF PLAYER(S)	Maximise points for the team.
	or
	Restrict offensive players.
SPECIFY OPTIONS, RULES AND/OR RESTRICTIONS	Change offence and defence after a minimum of 5 minutes. Team members may be changed during this conditioned performance.

This document – apart from any third party copyright material contained in it – may be freely copied, or communicated on an intranet, for non-commercial purposes in educational institutions, provided that it is not changed and that the School Curriculum and Standards Authority is acknowledged as the copyright owner, and that the Authority's moral rights are not infringed.

Copying or communication for any other purpose can be done only within the terms of the *Copyright Act 1968* or with prior written permission of the School Curriculum and Standards Authority. Copying or communication of any third party copyright material can be done only within the terms of the *Copyright Act 1968* or with permission of the copyright owners.

Any content in this document that has been derived from the Australian Curriculum may be used under the terms of the Creative Commons Attribution-NonCommercial 3.0 Australia licence.

Published by the School Curriculum and Standards Authority of Western Australia 303 Sevenoaks Street CANNINGTON WA 6107 (20 marks)

Half court

4 vs 4